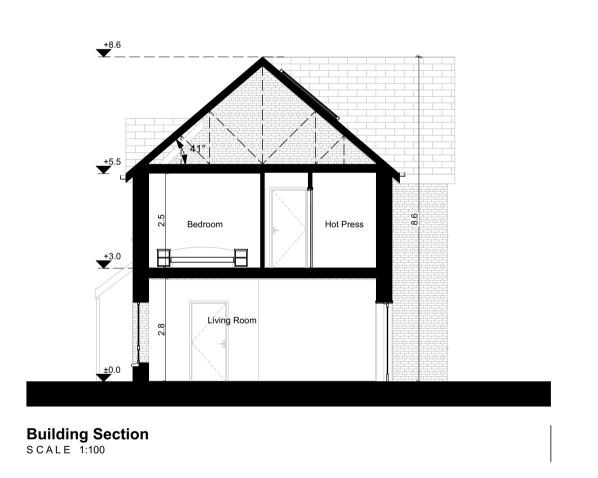


Roof Plan SCALE 1:100





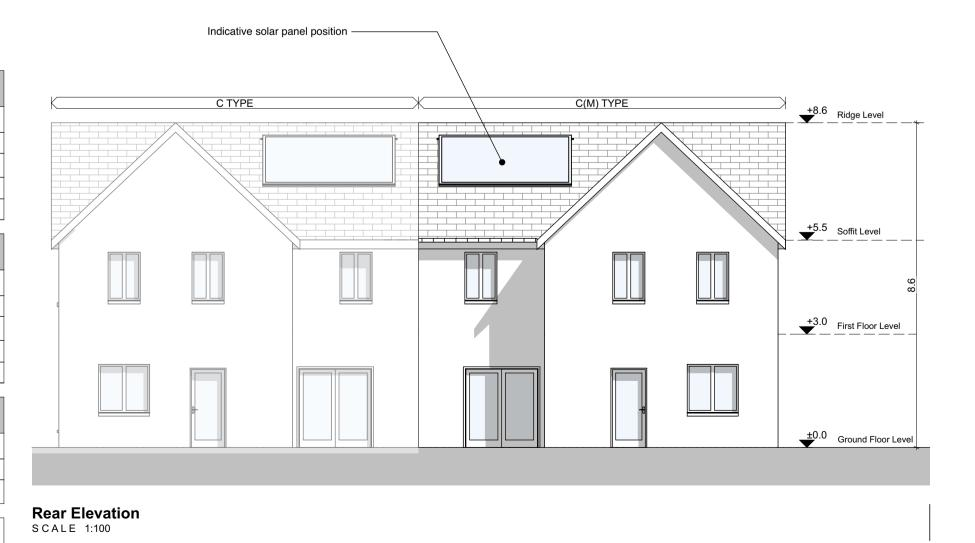
House Type - HC(M) - Gross Internal Area			
Area Type	Proposed Area	DoHPCLG Area Min.	
Ground Floor	62m <sup>2</sup>		
First Floor	62 m <sup>2</sup>		
Grand Total	124.0 m <sup>2</sup>	92.0 m <sup>2</sup>	

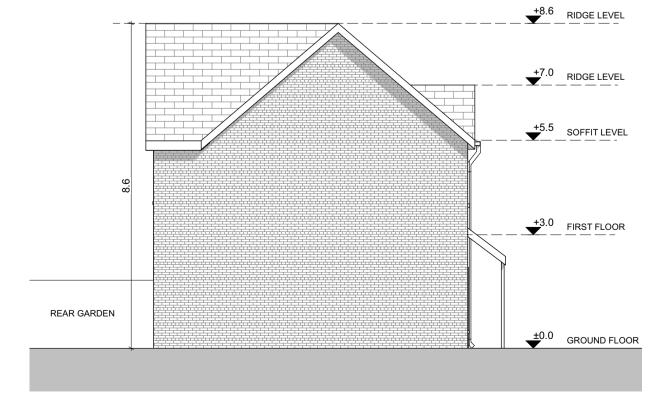
House Type - HC(M) - Space Provision & Room Sizes				
Tiouse Type - Ho(IVI) - Space I Tovision & Hoom Sizes				
Area Type	<b>Proposed Area</b>	DoHPCLG Area Min.		
Aggregate Bedroom Area	33.7 m <sup>2</sup>	32.0 m <sup>2</sup>		
Aggregate Living Area	44.6 m <sup>2</sup>	34.0 m <sup>2</sup>		
Main Living Area	22.4 m <sup>2</sup>	13.0 m <sup>2</sup>		

House Type - HC(M) - Storage Provision			
Area Type	Proposed Area	DoHPCLG Area Min.	
Storage	10.2 m <sup>2</sup>	5.0 m <sup>2</sup>	

Refer to Site Plan for: - Finished floor levels to survey datum - Orientation

	<ul><li>Orientation</li><li>Handing of type for each unit</li></ul>	
Unit Number: 1,3		





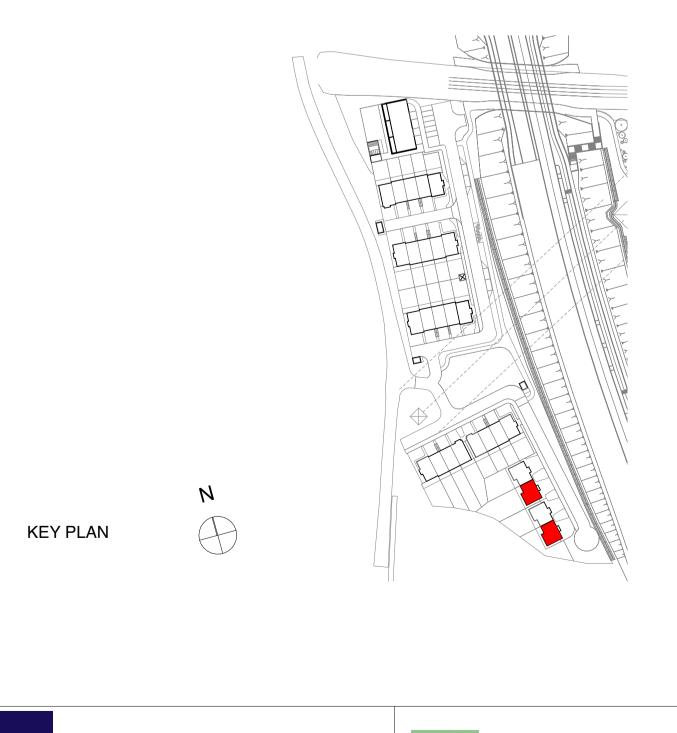
Side Elevation
SCALE 1:100

## Notes

Do not scale from this drawing.
Use figured dimensions only.
All errors and omissions to be reported to the Architect.
This drawing is to be read in conjunction with relevant consultant's drawings.
All dimensions are in millimetres and all levels are in meters to match Datums unless otherwise noted.

This drawing is for planning purposes only and not for construction. This drawing or design may not be reproduced without permission.

NOTES ON FINISHES:	
ROOF:	TO BE FINISHED IN SLATE OR CONCRETE ROOF TILES IN SELECTED COLOUR OR SIMILAR APPROVED
WALLS:	SELECTED CLAY BRICKWORK WHERE INDICATED OTHERWISE SELECTED SELF-COLOURED RENDER
JOINERY: WINDOWS.	ALL WINDOWS AND DOORS, FRAMES AND LEAFS TO BE ALUMINIUM POWDER COATED TO APPROVED COLOUR OR UPVC OR PAINTED TIMBER TO APPROVED COLOUR. OBSCURE GLAZING WHERE INDICATED TO SENSITIVE
RAINWATER GOODS:	GUTTERS, DOWNPIPES AND FIXINGS TO BE uPVC OR ALUMINIUM POWDER COATED TO SELECTED COLOUR TO MATCH ROOF SLATES.
SOLAR PANELS:	INDICATIVE SOLAR PANEL POSITION, FINAL SOLAR PANEL POSITION DEPENDS ON HOUSE ORIENTATION. THE SOLAR PANELS INDICATED ARE A PROVISIONAL OPTION TO SATISFY RENEWABLE ENERGY REQUIREMENTS OF BUILDING REGULATIONS PART L. SOLAR PANELS MAY BE OMITTED IN FAVOUR OF ALTERNATIVE RENEWABLE ENERGY OPTIONS.
	ROOF: WALLS: JOINERY: WINDOWS. RAINWATER GOODS:



RIAI	Planning Application	<b>DELPHI</b> ARCHITEC	CTURE + PLANNING	
DELPHI ARCHITECTS + PLANNERS I 13 SEAPOINT BUILDING, 44/45 CLONTARF ROAD, CLONTARF, DUBLIN 3   PH: 01 2447638   EMAIL: info@delphibuild.com   WEB: www.delphibuild.com				
Layout ID: HT08		Scale: 1:100		
		Job No: <b>D1408-04</b>		
Project: Barnhill		Series: Planning		
		Date: 17/06/2022		
Drawing Name: House Type H-C(M) Plans, Section, Elevations		Status: Planning		